
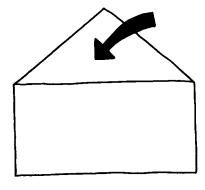
Photocopiable resource...



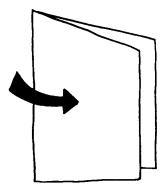
Session 50



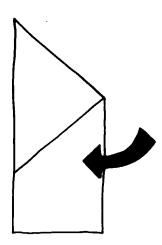
1 Fold the top left-hand corner over to meet the right-hand edge of the paper.



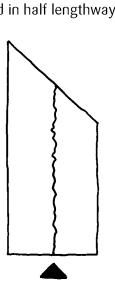
2 Fold the top point of the triangle across to the bottom-left point.




3 Fold in half.



4 Fold in half lengthways.



5 From the middle of the square end, tear in half.



6 Open out the largest piece to see the cross!

© Scripture Union 2018